## SuperRatings Fundamentals

# NGS Super

Income Account



#### SuperRatings Assessment

A "best value for money" superannuation fund. Well balanced across all key assessment criteria in a robust, secure and proven risk framework. The fund provides features that should assist most individuals to meet their retirement savings goals.

You should contact your financial adviser or this fund before making an investment decision.

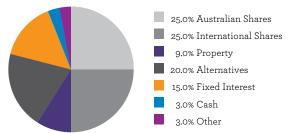
#### Investment

Performance * Variety of Options Process	Excellent Excellent Excellent	110	
Fees and Charges Small Account (50K) Medium Account (250K) Large Account (500K)	Excellent Excellent Excellent	110	
Member Servicing Member Education Advice Services	Excellent Excellent	110	
Administration Structure & Service Third Party Adviser Servicing	Excellent Below Average	110	
<b>Product Flexibility</b> Flexibility & Choice	Excellent	110	
<b>Governance</b> Trustee Structure & Risk	Good	80	

\* Past performance is not a reliable indicator of future performance

### Investment Allocation

NGS Super - Diversified



#### Core Investment Options Available

Diversified Options		Growth Assets %
Diversified Shares Plus High Growth		71% 99% 86%
Moderate Growth		65%
Balanced Defensive		53% 44%
Single Sector Options	Single Manager Options	Term Deposits
Australian Shares International Shares	Not Available	Yes
Cash & Term Deposits	Individual Shares	
Property Infrastructure Diversified Bonds	Yes	

#### What We Say

NGS Super was established in 1988 as an industry super fund dedicated to people who work in education and communityfocused organisations. The fund is Infinity Recognised, which is a result of its strong commitment to environmental and social principles. Most recently, NGS Super announced plans to merge with Australian Catholic Super.

NGS Super offers a range of 15 investment options to choose from, providing members with access to 9 Pre-Mixed and 6 Sector-Specific options, including the Retire Plus option which is specifically tailored to members in the retirement phase. The NGS Self-Managed option is offered to members who wish to take greater control over their investments, providing direct access to shares listed on the S&P/ASX 300, a range of Exchange Traded Funds (ETFs) and Term Deposits. The Diversified option outperformed the SuperRatings Index over the 7 years to 30 June 2020.

Fees are competitive and lower than the industry average across all account balances assessed, with the asset-based administration fee capped at \$500 pa. Members are able to switch investment options at no cost.

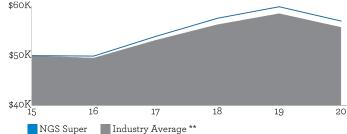
NGS Super provides excellent flexibility, with members having the ability to receive pension payments fortnightly through to annually. Pension payments can be indexed each year by a nominated percentage or in accordance with CPI. Members with more than one investment option can nominate the proportion of, or order in which, payments are to be drawn from each option. Beneficiary options are comprehensive, including both binding and non-binding nominations, as well as reversionary pensions.

A range of online tools, calculators and educational resources are available through the fund's website, with an online advice tool, NGS SuperMap, and free seminars also on offer. The fund's secure website, Member Online, further enables members to view and update their accounts online, as well as perform transactions.

#### What They Say

- Dedicated customer service team.
- Interactive online financial education program.
- Free financial planning seminars.
- Online account access and financial planning services offered.

## **Balanced Fund Returns**



\*\* The Industry Average measures \$50K invested in the primary rated investment option using actual net returns and fees as per the current PDS. Excludes the cost of insurance.

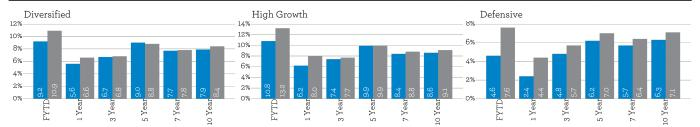
#### Typical Fees on \$50K

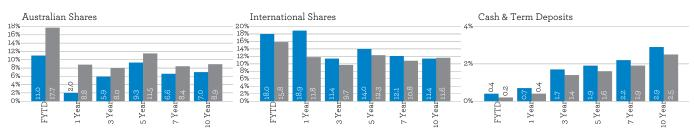
Type (Based on primary rated optic	on)		
Admin Fee (\$)			\$65
Admin Fee (%pa)			0.10%
Investment Fee (%pa)			0.61%
Indirect Cost Ratio (%pa)			0.13%
Switching Fee			\$O
Employer Size Discounts			No
Account Size Discounts			Yes
Fee Comparison	\$50K	\$250K	\$500K
This Fund's Basic Fees	\$ 485	\$ 2165	\$ 4265
Average Fees	\$ 700	\$ 2954	\$ 5588
Better than Average	1	1	~

#### Investment Performance Key Options

c. 11. \*Performance as at 28 February

ry 2021. 1, 3, 5, 7 and 10 Year figures are rolling annualised returns.		FYTD	1 Year	3 Year	5 Year	7 Year	10 Year
	Diversified	9.2	5.6	6.7	9.0	7.7	7.9
	SRP50 Balanced (60-76) Index	10.9	6.6	6.8	8.8	7.8	8.4
	High Growth	10.8	6.2	7.4	9.9	8.4	8.6
	Defensive	4.6	2.4	4.8	6.2	5.7	6.3
	Australian Shares	11.0	2.0	5.9	9.3	6.6	7.0
	International Shares	18.0	18.9	11.4	14.0	12.1	11.4
	Cash & Term Deposits	0.4	0.7	1.7	1.9	2.2	2.9
	СРІ	-	0.9	1.5	1.6	1.6	1.9







## **Pension Flexibility**

**Fund Features** 

- Fortnightly, monthly, quarterly, half yearly & annual payment frequencies available.
- Pension payment date set by the Fund.
- Pension payments made via EFT.
- Ability to nominate the proportion of, or order in which, payments are to be drawn from each option. Pension payment details can be altered at anytime.
- Transition to retirement pension available.

Āge	Drawdown %
Under 65	2.00%
65-74	2.50%
75-79	3.00%
80-84	3.50%
85-89	4.50%
90-94	5.50%
95 or more	7.00%

## **SuperRatings Assessment**

Financial Planning Health Insurance Credit Cards Binding Nominatio Non Lapsing Bindir	ng Nominations Yes	ratings. The product's assessment acro	ss individua	ed by our Platinum, Gold, Silver and Other Il components such as investments, insurance ad signs. For instance, "110" denotes the best
Valuation Process About This Fund	Daily Unit Prices	Excellent: Score 75% - 100% Well Above Benchmark	(110)	Alert For governance, advice & education,
About This FundFund Membership111,341Fund SizenaProduct Start Date2001Fund TypeIndustry - Allocated Pension	na 2001	<b>Good: Score 51% - 74%</b> Above Benchmark	80	administration & investment process, analysis is qualitative and the available information has been insufficient to provide a rating,
	Average: Score 26% - 50%	hence the ALERT symbol.		
				Due to recent significant changes,
		Below Average: Score below 25% Below Benchmark	(40)	this area is currently under review.



Issued by SuperRatings Pty Ltd ABN: 95 100 192 283 AFSL 311880 (SuperRatings) which has a commercial relationship with the financial product issuer related to this research. Any expressed or implied rating or advice is limited to General Advice and based solely on consideration of the merits of the financial product(s), without considering any person's particular circumstances. Past performance is not a reliable indicator of future performance. SuperRatings does not warrant the accuracy or completeness of the information in this report nor whether it may have material omissions or misstatements and disclaims all liability, to the extent permitted by law and regulation, in respect of this information. Read the Product Disclosure Statement and seek personal advice before making a decision on the financial product. Any ratings are the property of SuperRatings and must not be reproduced without written permission. 
© SuperRatings Pty Ltd. All rights reserved.